Institutional Report

Total Response Count

15,989

Survey Responses by Campus

THOMPSON RIVERS UNIVERSITY

Campus	Count	Percent
Kamloops	15,675	98%
Williams Lake	314	2%

Survey Responses by Division

Division	Count	Percent
Bob Gaglardi School of Business and Economics	3,947	25%
Faculty of Adventure, Culinary Arts and Tourism	577	4%
Faculty of Arts	3,453	22%
Faculty of Education and Social Work	1,598	10%
Faculty of Law	789	5%
Faculty of Science	4,068	25%
Faculty of Student Development	64	0%
School of Nursing	1,107	7%
School of Trades and Technology	386	2%

Survey Responses by Department

Department	Count	Percent
Accounting, Finance, and Law	1,035	6%
Adventure Studies	143	1%
Agricultural Related	398	2%
Allied Health	380	2%
Architectural and Engineering Technology	101	1%
Biological Sciences	874	5%
Career and Experiential Learning	39	0%
Communication and Visual Arts	799	5%
Computing Science	461	3%
Construction Trades	228	1%
Counselling Acad Sup and Assess	25	0%
Culinary Arts and Retail Meat	92	1%
Economics	821	5%
Education	711	4%

Survey Responses by Course Level

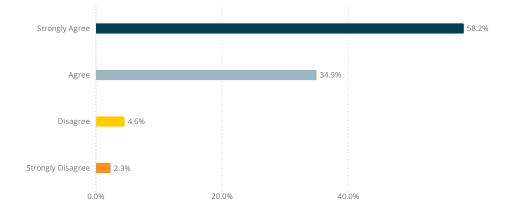
Course Level	Count	Percent
1000	5,110	32%
2000	4,092	26%
3000	3,662	23%
4000	1,500	9%
5000	764	5%
6000	306	2%
Preparatory	555	3%

Department	Count	Percent
Engineering	154	1%
English Language Learning and Teaching	309	2%
Environment, Culture, and Society	823	5%
Health Care Assistant	231	1%
Human Enterprise and Innovation	652	4%
Law	789	5%
Literatures, Languages, and Performing Arts	799	5%
Management, Intl Bus, Info, Supply Chain	838	5%
Marketing	601	4%
Mathematics and Statistics	592	4%
Mechanical and Welding Trades	158	1%
Natural Resource Sciences	348	2%
Nursing	876	5%
Philosophy, History, and Politics	492	3%
Physical Sciences	760	5%
Psychology	540	3%
Social Work and Human Service	305	2%
Tourism Management	342	2%
University and Employment Prep	273	2%

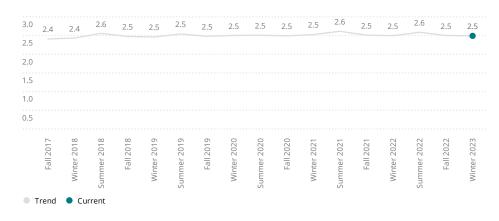
Part A. Senate Questions

Administered to all courses. 0 = Strongly Disagree, 1 = Disagree, 2 = Agree, 3 = Strongly Agree

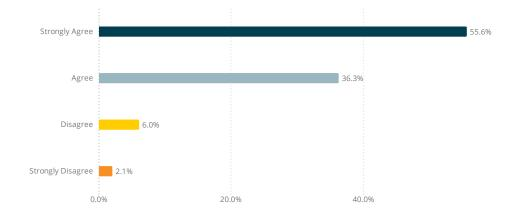
A1. The course was a valuable learning experience for me. 15,569 ∇



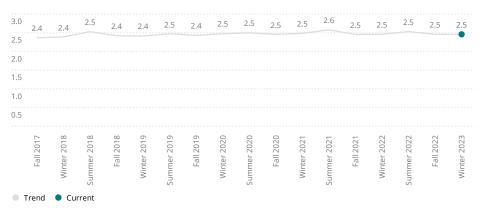
A1. Overall Score by Course Term △ ▽



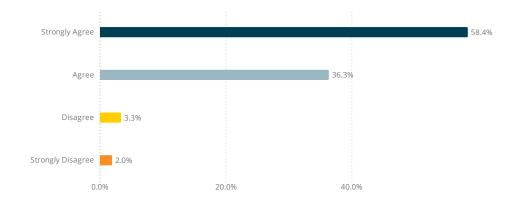
A2. The course challenged me to do my best work. 15,519 ∇



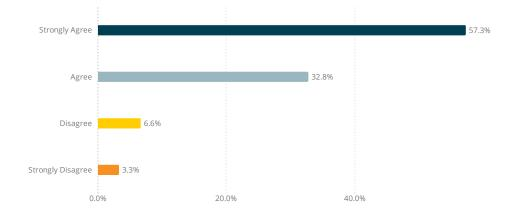
A2. Overall Score by Course Term 🔬 🏹



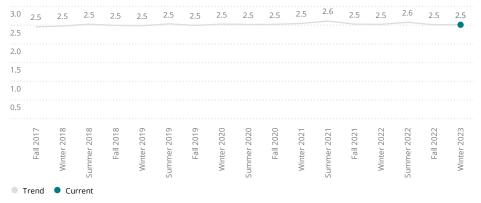
A3. I think the course content reflected the learning outcomes, as stated in the course outline. 15.518 ∇



A4. The course experience increased my appreciation for the subject matter. 15,531 \heartsuit



A3. Overall Score by Course Term 🔬 🏹



A4. Overall Score by Course Term 🔿

