THOMPSON RIVERS UNIVERSITY

Institutional Report

Survey Responses by Department

Total Response Count



Survey Responses by Campus

Campus	Count	Percent
Kamloops	2,871	99%
Williams Lake	43	1%
Survey Responses by Division		
Division	Count	Percent
Bob Gaglardi School of Business and Economics	790	27%
Faculty of Adventure, Culinary Arts and Tourism	102	4%
Faculty of Arts	639	22%
Faculty of Education and Social Work	940	32%
Faculty of Science	180	6%
Faculty of Student Development	56	2%
School of Nursing	144	5%
School of Trades and Technology	63	2%

Department	Count	Percent
Accounting, Finance, and Law	265	9%
Career and Experiential Learning	56	2%
Communication and Visual Arts	211	7%
Computing Science	21	1%
Construction Trades	39	1%
Economics	183	6%
Education	737	25%
English Language Learning and Teaching	118	4%
Environment, Culture, and Society	81	3%
Health Care Assistant	131	4%
Human Enterprise and Innovation	69	2%
Literatures, Languages, and Performing Arts	252	9%
Management, Intl Bus, Info, Supply Chain	168	6%
Marketing	105	4%
Mathematics and Statistics	139	5%
Mechanical and Welding Trades	24	1%

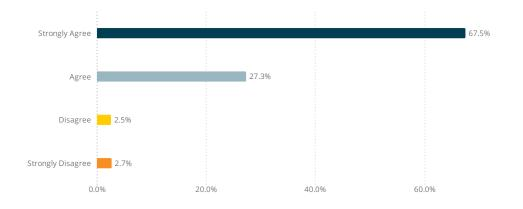
Survey Responses by Course Leve	اد	
Course Level	Count	Percent
1000	932	32%
2000	509	17%
3000	313	11%
4000	137	5%
5000	657	23%
6000	193	7%
Preparatory	173	6%
3000 4000 5000 6000	313 137 657 193	11 5 23 7

Department	Count	Percent
Natural Resource Sciences	8	0%
Nursing	13	0%
Philosophy, History, and Politics	38	1%
Physical Sciences	12	0%
Psychology	57	2%
Social Work and Human Service	9	0%
Tourism Management	102	4%
University and Employment Prep	76	3%

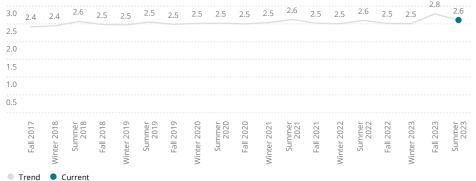
Part A. Senate Questions

Administered to all courses.0 = Strongly Disagree,1 = Disagree,2 = Agree,3 = Strongly Agree

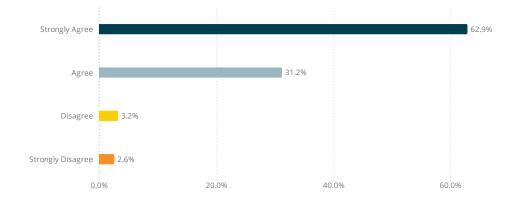
A1. The course was a valuable learning experience for me. $_{2,780}$ \heartsuit



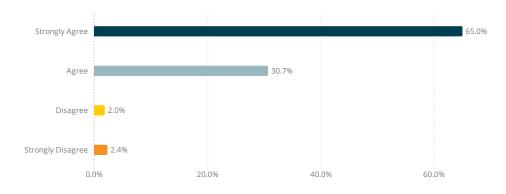
A1. Overall Score by Course Term 🛆 🏹



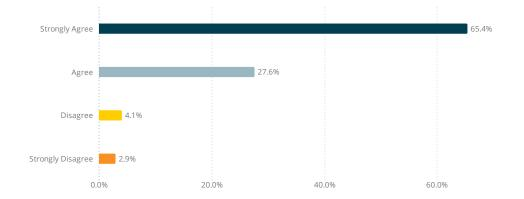
A2. The course challenged me to do my best work. $_{2,759}$ \heartsuit



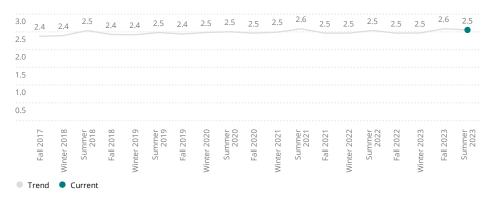
A3. I think the course content reflected the learning outcomes, as stated in the course outline. 2,756 ∇

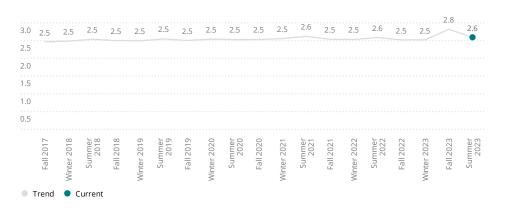


A4. The course experience increased my appreciation for the subject matter. 2,762 ∇



A2. Overall Score by Course Term riangleta abla abla





A4. Overall Score by Course Term ▲ 🏹

