SEM update & report on 2021-2022 enrolment

Prepared for Board of Governors



February 2022

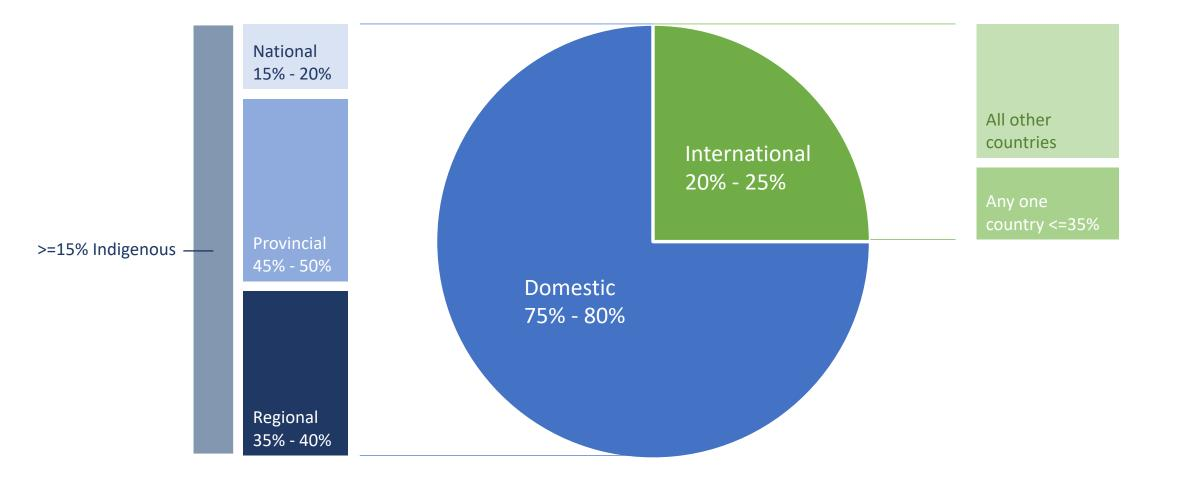
Strategic Enrolment Management (SEM)

Purpose of SEM Plan

- 1) Articulate a long-term vision of enrolment that is reflective of our mandate, mission, vision, values, strategic change goals, and resources
- 2) Identify enrolment goals and measurable objectives aligned with our desired future state
- 3) Enact an organisational framework for ongoing and collaborative enrolment planning, action, and analysis

Long-term vision of enrolment

Inclusive of all levels, locations, and modes of delivery



SEM goals and objectives

	Recruitment Objectives	Retention Objectives	Student Success Objectives
Goal #1: Strengthen domestic student enrolment	Regional participation rate on par with provincial average	Retention rate of 60% or greater in open programs	Successful course completion rate of 80% or greater in
	85% regional market share of high school grads who transition directly to postsecondary		1000-level courses
	35% - 40% enrolling from the Thompson Rivers region		
	45% - 50% enrolling from other BC regions		
	15% - 20% enrolling from rest of Canada		
	Meet 100% of BC government enrolment targets for campus-based enrolment		
Goal #2: Improve educational outcomes for Indigenous students	15% of Kamloops domestic fall intake self-identify as Indigenous	Retention rate of 60% or greater in open programs, on par with non-Indigenous students	Successful course completion rate of 80% or greater in 1000-level courses, on par with non-Indigenous students
	25% of Williams Lake domestic fall intake self-identify as Indigenous		6-year credential completion rate of 60% or greater, on par with non-Indigenous students
Goal #3: Ensure sustainable international student enrolment growth	4,000 campus-based international student headcount in fall and winter terms	Retention rate of 60% or greater in open programs	Successful course completion rate of 80% or greater in 1000-level courses
	Up to 35% from any single country of origin		
Ū	Up to 40% of enrolment in any one faculty		
	20% - 25% of total institutional enrolment is International		
Goal #4: Increase the number of students served by the Williams Lake campus and community-based programming	Regional participation rate on par with provincial average	Re-enrolment rate (enrolment in any TRU location or	
	75% regional market share of high school grads who transition directly to postsecondary	OL after initial enrolment at WL or community-based programming) of 35% or greater	
Goal #5: Improve educational outcomes for students studying			Successful OL course completion rate of 80% or greater in 1000-level courses for domestic, Indigenous, and international learners
through Open Learning			OL course extension rate of 20% or less
- Leanning			10-year credential completion rate of 30% or greater

Framework for planning, action, and analysis

SEM Steering Committee 4C7

- Consider and report on trends and challenges impacting enrolment
- Prioritize and recommend initiatives to Provost
- Monitor and report on progress toward objectives
- Ensure SEM alignment with Integrated Strategic Planning
- SEM plan maintenance

Enrolment Management Committee

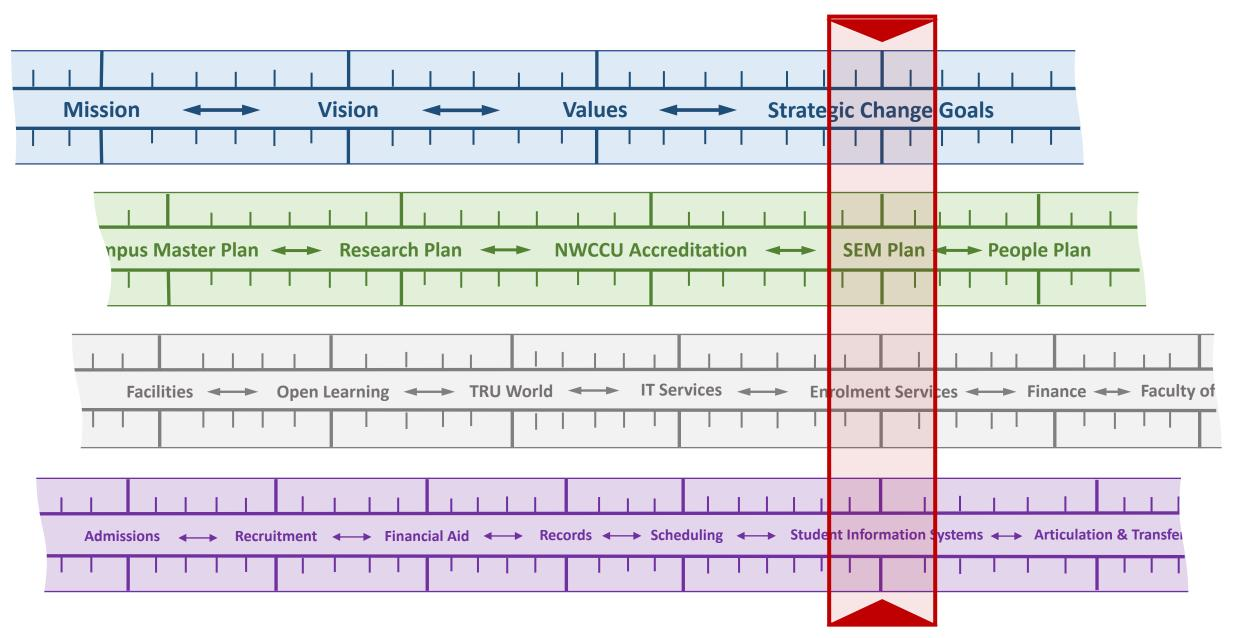
- Consider enrolment projections
 KOPOSED informed by trends, challenges, and SEM objectives
- Set enrolment targets across academic departments

Targeted working groups as needed

Recruitment

- as needed
 Student Success
- Retention

SEM and Integrated Strategic Planning



SEM Progress Report

- Achievements relate to maintaining overall desired provincial, national, and international composition
- **Progress made** relates increasing student success, particularly for Indigenous students
- No progress has been made on objectives relating to increasing enrolment, diversifying international enrolment, or improving retention

49% ➡ 57%

Indigenous student successful course completion rate in 1000-level Open Learning courses

of 30 objectives/measures

Achieved	10%
Progress made	27%
No progress	57%
Data not available	7%

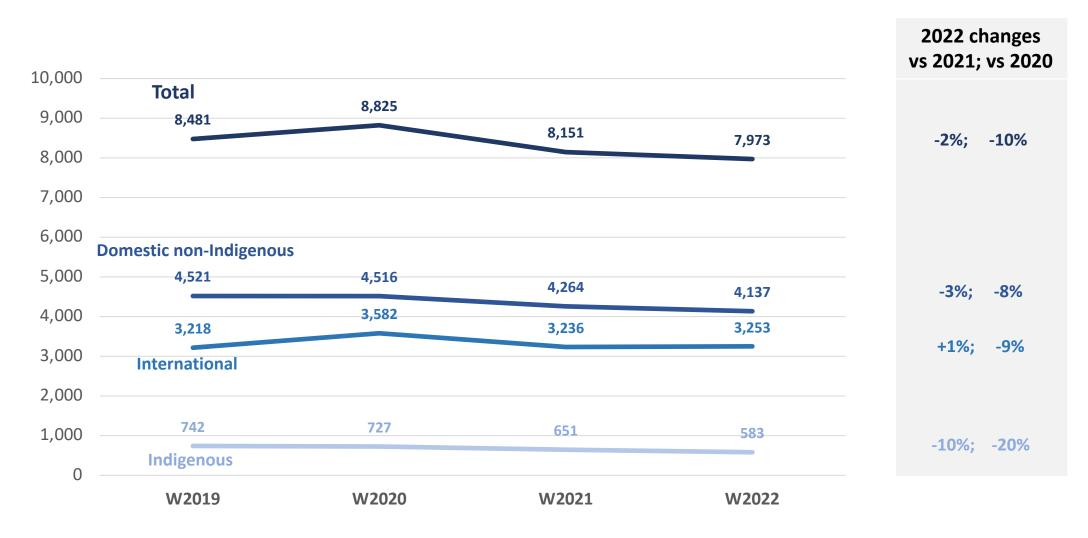
31% ➡ 36%

Indigenous student 6-year credential completion rate

Report on 2021-2022 enrolment



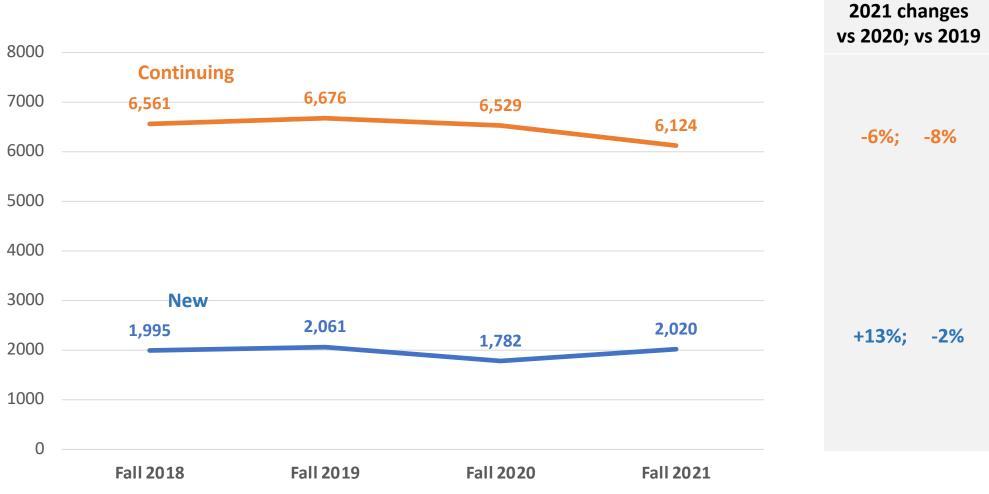
Winter enrolment (headcount), 2019 - 2022



Campus-based, term-based enrolment; excludes Trades

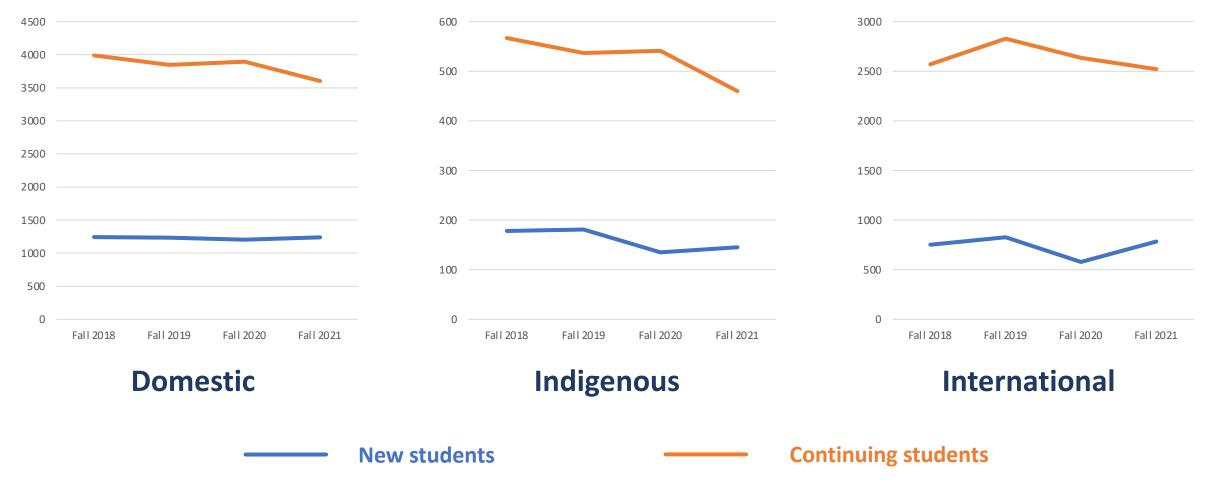
Fall enrolment (headcount), new vs continuing,

2018 - 2021



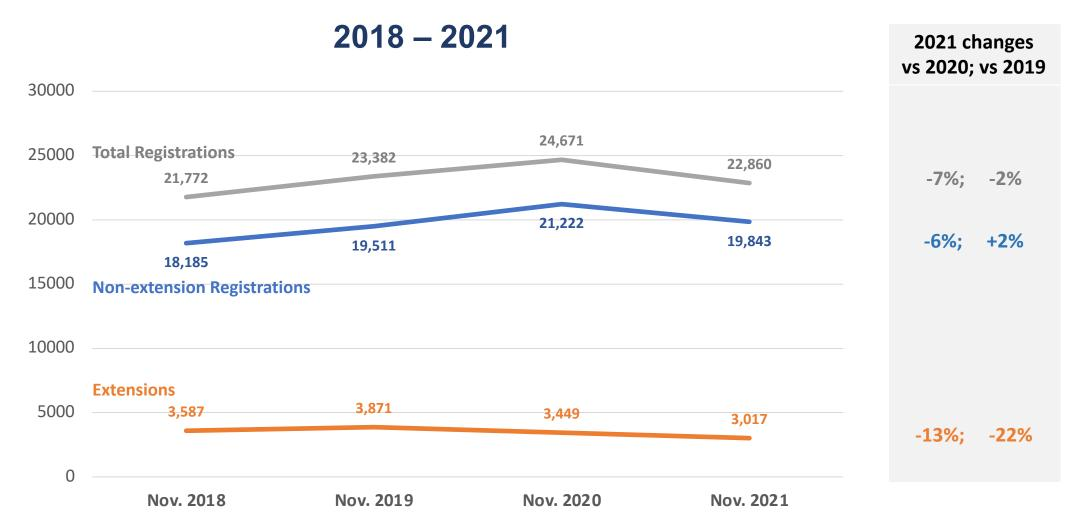
Campus-based, term-based enrolment; excludes Trades

Fall enrolment (headcount), new vs continuing, 2018 - 2021



Campus-based, term-based enrolment; excludes Trades

Open Learning Enrolment, Fiscal year-to-date,



Questions / Discussion

Michael Bluhm AVP Strategic Enrolment & University Registrar <u>mbluhm@tru.ca</u>