

Institutional Report

Total Response Count

18,398

Survey Responses by Campus

Campus	Count	Percent
Kamloops	18,119	98%
Williams Lake	279	2%

Survey Responses by Division

Division	Count	Percent
Bob Gaglardi School of Business and Economics	4,178	23%
Faculty of Adventure, Culinary Arts and Tourism	647	4%
Faculty of Arts	4,092	22%
Faculty of Education and Social Work	2,099	11%
Faculty of Law	286	2%
Faculty of Science	5,123	28%
Faculty of Student Development	67	0%
School of Nursing	1,507	8%
School of Trades and Technology	399	2%

Survey Responses by Department

Department	Count	Percent
Accounting, Finance, and Law	1,088	6%
Adventure Studies	171	1%
Agricultural Related	405	2%
Allied Health	506	3%
Architectural and Engineering Technology	103	1%
Biological Sciences	740	4%
Career and Experiential Learning	46	0%
Communication and Visual Arts	894	5%
Computing Science	651	4%
Construction Trades	204	1%
Counselling Acad Sup and Assess	21	0%
Culinary Arts and Retail Meat	82	0%
Economics	956	5%
Education	1,124	6%
Engineering	114	1%
English Language Learning and Teaching	289	2%

Survey Responses by Course Level

Course Level	Count	Percent
1000	6,370	35%
2000	4,539	25%
3000	3,813	21%
4000	1,835	10%
5000	950	5%
6000	364	2%
Preparatory	527	3%

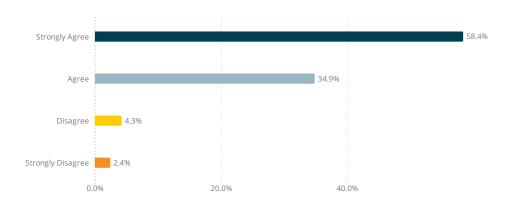
Part A. Senate Questions

Administered to all courses.

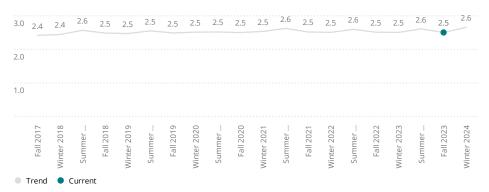
0 = Strongly Disagree, 1 = Disagree, 2 = Agree, 3 = Strongly Agree

Department	Count	Percent
Environment, Culture, and Society	863	5%
Health Care Assistant	136	1%
Human Enterprise and Innovation	585	3%
Law	286	2%
Literatures, Languages, and Performing Arts	1,239	7%
Management, Intl Bus, Info, Supply Chain	861	5%
Marketing	688	4%
Mathematics and Statistics	848	5%
Mechanical and Welding Trades	195	1%
Natural Resource Sciences	638	3%
Nursing	1,371	7%
Philosophy, History, and Politics	556	3%
Physical Sciences	1,118	6%
Psychology	540	3%
Social Work and Human Service	434	2%
Tourism Management	394	2%
University and Employment Prep	252	1%

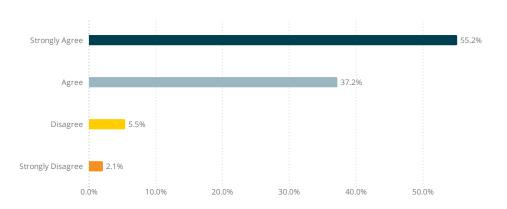
A1. The course was a valuable learning experience for me. 17,995



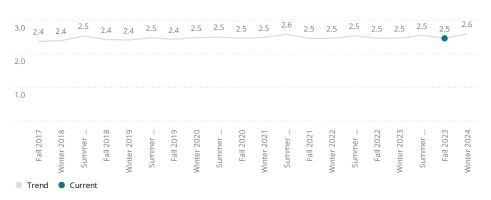
A1. Overall Score by Course Term △ ▽



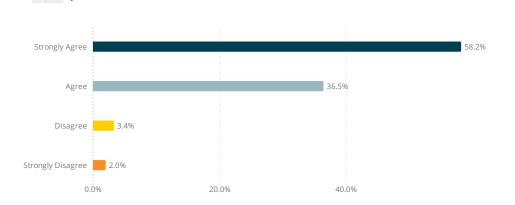
A2. The course challenged me to do my best work. 17,925



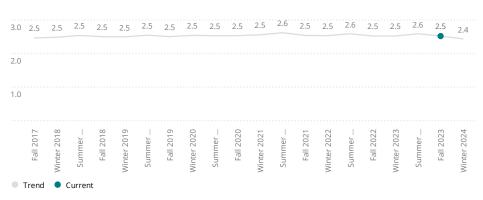
A2. Overall Score by Course Term $\triangle \nabla$



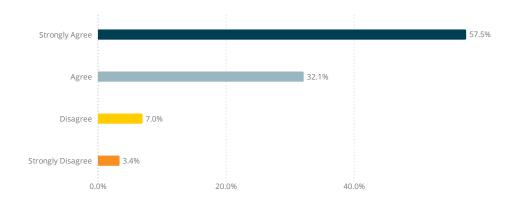
A3. I think the course content reflected the learning outcomes, as stated in the course outline. 17.923 $\sqrt{}$



A3. Overall Score by Course Term △ 🎖



A4. The course experience increased my appreciation for the subject matter. 17,941 ∇



A4. Overall Score by Course Term △ ▽

