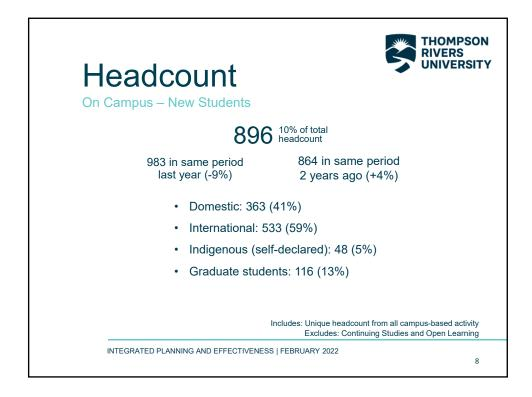
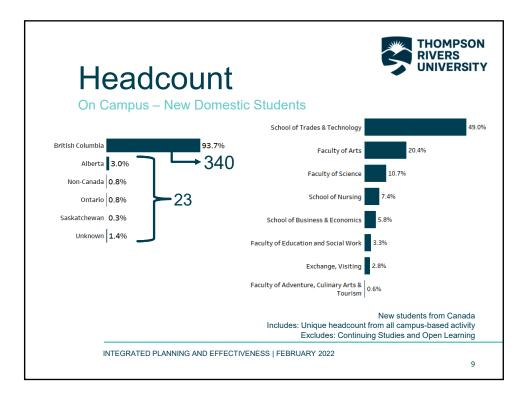

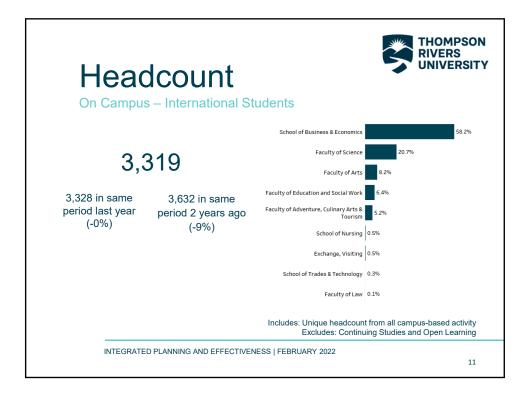


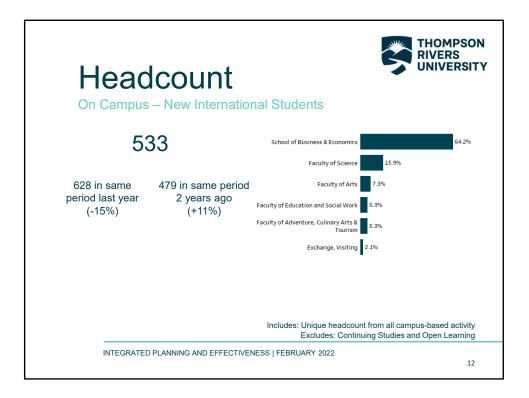
Headcount		
On Campus – Domestic Students	S	
Student Origins (School District Area*)	Student Origins (City) Top 10 by Headcount	
	Kamloops, BC	2,130
	Surrey, BC	200
	Williams Lake, BC	187
man ~	Calgary, AB	117
5 85	Vancouver, BC	110
	Abbotsford, BC	94
I have ment	Merritt, BC	79
	Salmon Arm, BC	68
	Edmonton, AB	61
	Kelowna, BC	64
A DA A A A A A A A A A A A A A A A A A		address, not high sch All campus-based activ

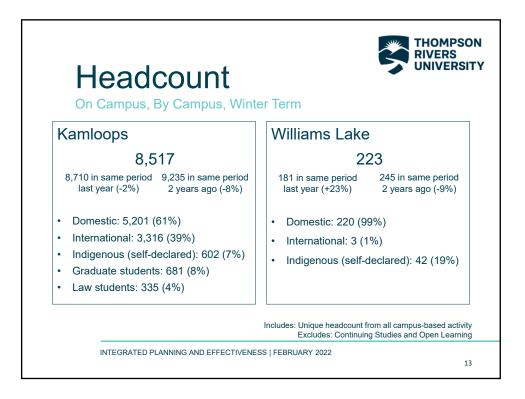


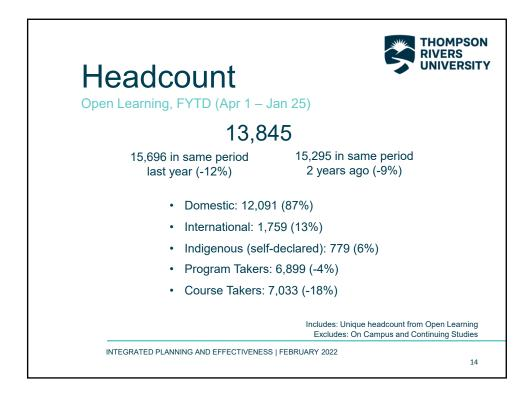


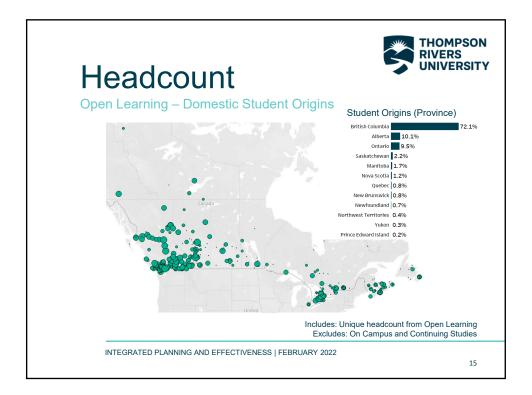


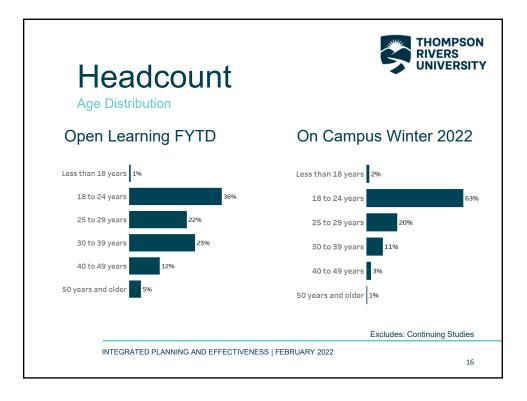




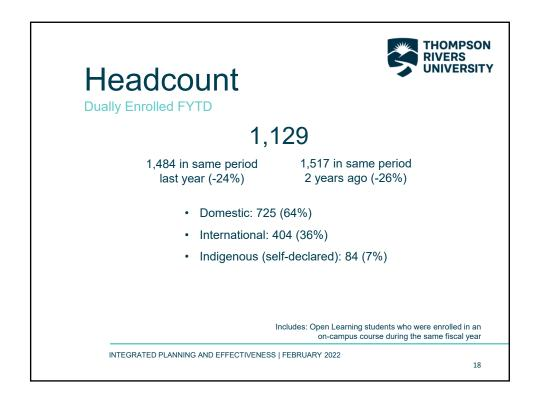


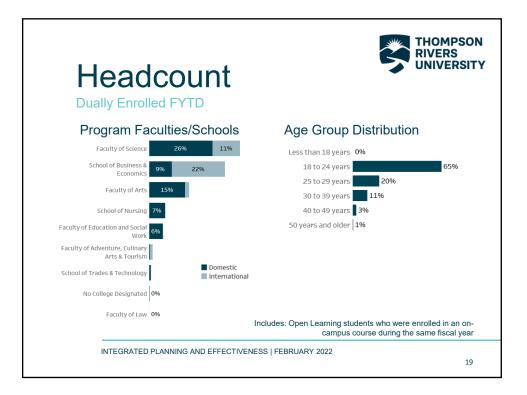






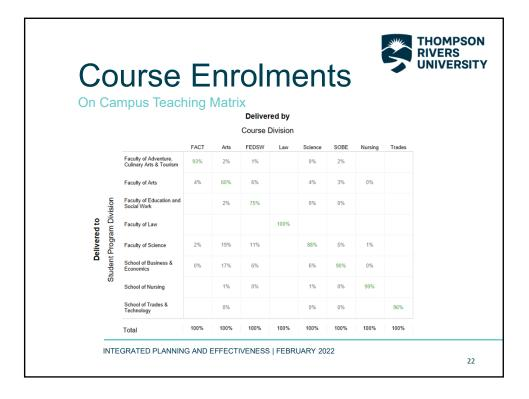


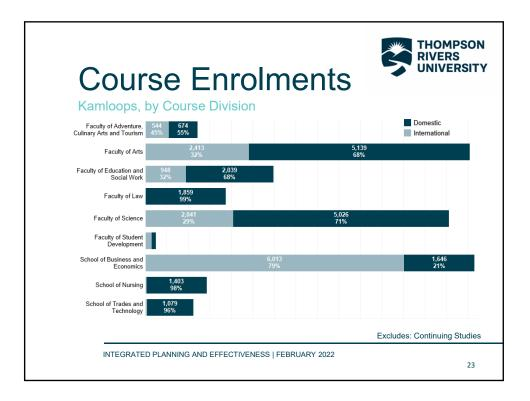


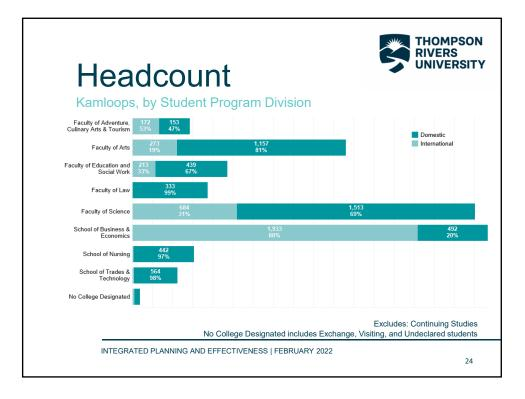





Οοι	ırse	Enro	Ime	ents		MPSO RS ERSI1
Kamloor	s Campu	10				
Namoop	is Campu	31	1,151			
32,3	08 in same pe	riod last year (-4%)	, 34,83 [,]	1 in same perio	d 2 years ago (-11%)	
Course Division	Term Desc					
Faculty of Adventure,	Winter 2021	740		708	Winter 2021	1,448
Culinary Arts and Tourism	Winter 2022	674		544	Winter 2022	1,218
Faculty of Arts	Winter 2021		5,371	2,4	08	7,779
	Winter 2022		5,139	2,4	13	7,552
Faculty of Education and	Winter 2021	2,468		906		3,374
Social Work	Winter 2022	2,039		948		2,987
Faculty of Law	Winter 2021	2,111		16		2,127
	Winter 2022	1,859		12		1,871
Faculty of Science	Winter 2021		5,222	2,15	4	7,376
	Winter 2022		5,026	2,041		7,067
Faculty of Student	Winter 2021 86			88		174
Development	Winter 2022 97			146		243
School of Business and Economics	Winter 2021	1,819			5,901	7,720
	Winter 2022	1,646			6,013	7,659
School of Nursing	Winter 2021	1,408		36		1,444
	Winter 2022	1,403		32		1,435
School of Trades and Technology	Winter 2021	831		35		866
	Winter 2022	1,079		40		1,119
		Domestic			International Excludes: Continuing	Studies
INTEGE	RATED PLANNIN	IG AND EFFECTIVENE	ESS FEBRUA	ARY 2022		









Cou Open Lea		nents 🍡	/ERS IIVERS
1 - C	28,01	5	
	30,471 in same period last year (-8%)	28,844 in same period 2 years ago (-3%)	
Course Division			
Faculty of Adventure, Culinary Arts and Tourism	15	1 2020-21	16 74
Faculty of Arts	9,577	21 2021-22	10.643
Faculty of Arts	8,561	802	9,363
Faculty of Education and	2,471	69	2,540
Social Work	2,369	34	2,403
Faculty of Science	2,505	988	8.666
r acting of ocience	8,036	963	8,999
School of Business and	5.696	1.525	7.221
Economics	4.892	1,193	6.085
School of Nursing	957	165	1,122
	881	66	947
School of Trades and	141	8	149
Technology	64	5	69
No College Designated	113	1	114
	75	0	75
	Domestic	International	
		Excludes: On Campus and Contin	uing Stud
INTEGRA	TED PLANNING AND EFFECTIVENESS F	EBRUARY 2022	

